



U-7526M

OPC UA I/O Module

with 2-ch DI, 2-ch DO, 6-ch AI, 2-ch AO and 2-port Ethernet Switch

Features

- Built-in Web Server to Provide the Web User Interface
- Support OPC UA Server and MQTT Client Protocol
- Support to Execute OPC UA and MQTT Communication Simultaneously
- Support Scaling
- Support Logic Function Rule Setting: IF, THEN, ELSE
- Support RESTful API: Read/Write I/O and Virtual Point via HTTP
- Support Event Log: Record the I/O Value Change for Easy Device Tracking
- Built-in I/O Channels (2 x DI, 2 x DO, 6 x AI, 2 x AO)
- 2-port Ethernet Switch for Daisy-Chain Topology
- IEEE 802.3af-compliant Power over Ethernet (PoE)







■ Introduction

U-7526M is a UA I/O module that provides 2 digital input channels, 2 digital output channels, 6 analog input channels and 2 analog output. It has a built-in two-port Ethernet switch to implement daisy-chain topology. The cabling is much easy and can reduce the total cable and switch cost. It follows IEEE 802.3af compliant Power over Ethernet (PoE) specification. It allows receiving power from PoE enabled network by Ethernet pairs. This feature provides greater flexibility and efficiency to simplify system design, save space, and reduce wirings and power sockets. It provides a Web UI to configure/control/monitor the modules, connections, and I/O status via a web browser. It is easy, fast, and no extra APP needed.

In industrial communication, UA I/O provides OPC UA Server and MQTT Client protocols (can execute both communications at the same time.). Users can choose the networking mode according to their cases. And to transmit the values of the built-in I/O channels to the Cloud IT system or field control system for reading and writing. Support Scaling to convert the analog signal into a more readable value.

■ Software Specifications

Protocol	Protocol			
OPC UA Server	 OPC Unified Architecture: 1.02 Core Server Facet Data Access Server Facet Method Server Facet UA-TCP UA-SC UA Binary User Authentication: Anonymous Username/Password X.509 Certificate Security Policy: None Basic128Rsa15 (Sign, Sign & Encrypt) Basic256 (Sign, Sign & Encrypt) Max. Session Connections: 3 Can Execute with MQTT Communication Simultaneously 			
MQTT Client	 Connect to the MQTT Broker to read or control the I/O channel value by the publish/subscribe messaging mechanism. (MQTT Ver. 3.1.1; TLS Ver. 1.2) Can Execute with OPC UA Communication Simultaneously 			

Function		
Web Interface for Configuration	 The system operation can be performed through the browser without installing software tools. Use AES 256 encryption algorithm to encrypt web page setting data for general communication. HTTPS upgrades the security of web communication. 	
Scaling	 Convert the analog signal to a more readable value. Function is only available for modules with AI/O. 	
Security	 Based on security considerations, only the service ports needed by the I/O modules are open up, and the rest are not open. Forbidden to use ping: turn off this function so that others cannot scan the device, so as to reduce the possibility of network attacks. Firewall settings, allowing specific IP to have permission to connect to the module 	
RESTful API	User can read/write the I/O & Virtual points through HTTP.	
Rule Setting	Provide simple logic condition rule setting, let UA I/O do automatic condition judgment and action control, to achieve simple AI.	
Event Log	• When the I/O value changes, record the current I/O value for easy device tracking in the future.	

ICP DAS CO., LTD Website: http://www.icpdas.com Vol. 2021.09 1/4

■ System Specifications

CPU Module				
CPU	32-bit CPU (400 MHz)			
Isolation				
Intra-module Isolation	2500 VDC			
EMS Protection				
EFT (IEC 61000-4-4)	±2 kV for Power Line			
ESD (IEC 61000-4-2)	±4 kV Contact for each terminal and ±8 kV Air for random point			
Surge (IEC 61000-4-5)	±2 kV for Power Line			
LED Indicators				
Status	1 x PoE Power 1 x System Running 1 x Ethernet Link/Act 12 x I/O Channel Status			
Ethernet				
Ports	RJ-45 x 2, 10/100 Base-TX, Swtich Ports (LED indicators)			
PoE	Yes			
Power				
Reverse Polarity Protection	Yes			
Input Range	12 ~ 48 VDC			
Consumption	4.4 W			
Powered from PoE	Yes, IEEE 802.3af, Class 1			
Powered from Terminal Block	Yes, 12 ~ 48 VDC			
	Yes, 12 ~ 48 VDC			
Block	Yes, 12 ~ 48 VDC 97 x 120 x 42 (W x L x H)			
Block Mechanical	,			
Block Mechanical Dimensions (mm)	97 x 120 x 42 (W x L x H)			
Block Mechanical Dimensions (mm) Installation	97 x 120 x 42 (W x L x H)			
Block Mechanical Dimensions (mm) Installation Environmental	97 x 120 x 42 (W x L x H) Wall Mounting			

■ I/O Specifications				
Analog Input				
Channels	6 (Differential)			
Туре	±500 mV, ±1 V, ±5 V, ±10 V, ±20 mA, 0 ~ 20 mA, 4 ~ 20 mA (Jumper Selectable)			
Resolution	16-bit			
Accuracy	±0.1%			
Sampling Rate	10 Sample/Sec. (Total)			
Input Impedance	Voltage: 2 M Ω Current: 125 Ω			
Common Mode Rejection	86 dB Min.			
Normal Mode Rejection	100 dB			
Common Voltage Protection	±200 VDC			
Overvoltage Protection	240 Vrms			
Overcurrent Protection	Yes, 50 mA Max. at 110 VDC/VAC Max			
Individual Channel Configuration	Yes			
Channel-to-Channel Isolation	Yes, ±400 VDC			
Open Wire Detection	Yes, for 4 ~ 20 mA only			
Zero Drift	±20 μV/°C			
Span Drift	±25 ppm/°C			
Analog Output				
Channels	2			
Туре	0 ~ 5 VDC, ± 5 VDC, 0 ~ 10 VDC, ± 10 VDC 0 ~ 20 mA, 4 ~ 20 mA (Jumper Selectable)			
Resolution	12-bit			
Accuracy	±0.1% of FSR			
Open Wire Detection	Yes, for 4 ~ 20 mA only			
Voltage Output Capability	20 mA @ 10 V			
Current Load Resistance	500 Ω			
Digital Input/Counter				
Channels	2			
Туре	Dry + Wet Contact			
Sink/Source (NPN/PNP)	Dry: Source Wet: Sink/Source			
ON Voltage Level	Dry: Close to GND Wet: +1 VDC Max.			
OFF Voltage Level	Dry: Open Wet: +3.5 VDC ~ + 30 VDC			
Max. Count	16-bit (65535)			
Frequency	50 Hz			
Min. Pulse Width	10 ms			
Effective Distance	500M Max.			
Overvoltage Protection	+30 VDC			
Digital Output				
Channels	2			

Isolated Open Collector

+5 VDC ~ +50 VDC

700 mA/Channel

60 VDC

1.4 A

Yes

ICP DAS CO., LTD Vol. 2021.09 2/4 Website: http://www.icpdas.com

Sink/Source (NPN/PNP)

Overvoltage Protection

Short-circuit Protection

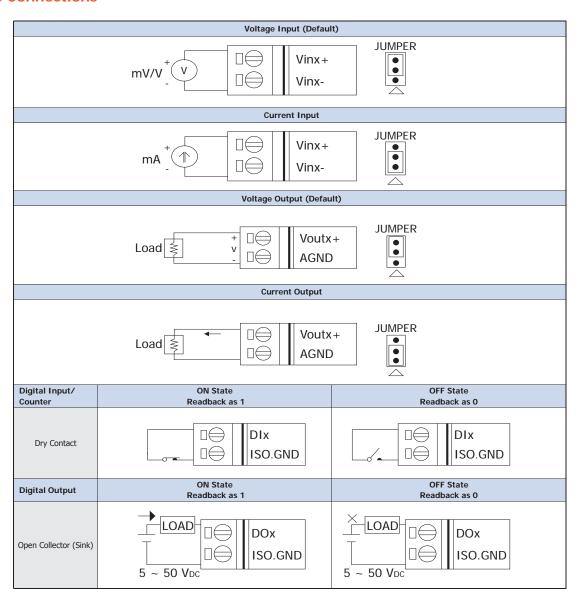
Overload Protection

Туре

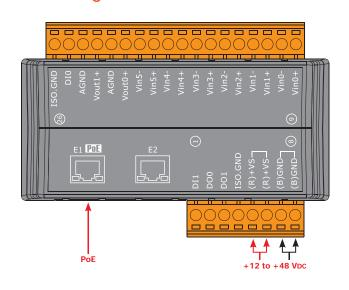
Load Voltage Max. Load Current



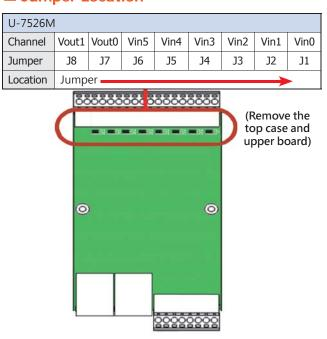
■ Wire Connections



Pin Assignments

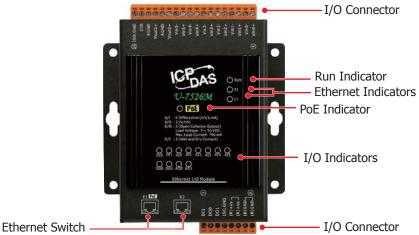


■ Jumper Location

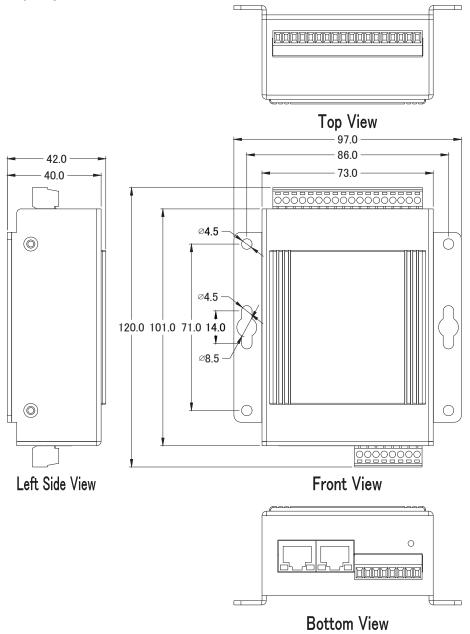


ICP DAS CO., LTD Website: http://www.icpdas.com Vol. 2021.09 3/4

Appearance



■ Dimensions (mm)



Ordering Information

U-7526M CR OPC UA I/O Module with 2-ch DI, 2-ch DO, 6-ch AI, 2-ch AO, and 2-port Ethernet Switch. (RoHS)