



USB-2084

USB I/O Module with 4-ch/8-ch Counter/Frequency/ Encoder Input

■ 8-ch for Frequency and Up Counters Types ■ 4-ch for Up/Down, Dir/Pulse and A/B Phase Counters Types ■ Support digital filter (1~32767 us) ■ 4kV ESD protection ■ Wide operating temperature range:-25°C~+75°C ■ No external power supply (USB Bus Powered) ■ Plug-and-Play without driver installation ■ Lockable USB cable ■ Built-in dual watchdog (hardware/software) ■ Module supported for Win2000/XP and Win7 (32/64 bit)

■ Introduction

The USB-2084 is a full-speed USB device with 8-ch for Frequency and Up Counters, or 4-ch for Up/Down, Dir/Pulse and A/B Phase Counters, and offers features for industrial control and manufacturing test applications, such as factory automation or embedded machine control. With the true Plug & Play capability, it needs not opening up your computer chassis to install boards-just plug in the module, then get or set the data. Owing to another USB feature known as "hot-swapping", users do not even need to shut down and restart the system to attach or remove a peripheral.

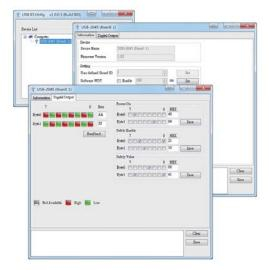
The USB I/O utility can help users to configure and test USB-2084 quickly and easily without programming; In addition, we also provide the friendly API library and demos for users to develop own USB application with various application development tools (VB/C++/C#.NET/VB.NET). Therefore, the USB-2084 is the perfect way to add measurement and control capability to any USB capable computer.

Software

USB I/O Utility

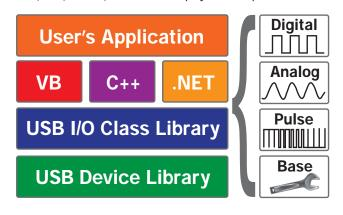
USB I/O Utility provides a simple way to easily test and instant acquire data for all ICP DAS USB I/O series modules without programming.

- Automatically scan all ICP DAS USB I/O modules
- Easily and quickly configure and test USB I/O modules
- Completely and precisely log I/O data for analysis



VB/C++/C#.NET/VB.NET SDK

ICP DAS provides a SDK for USB I/O modules to help user to develop own project easily and quickly. The SDK can be supported in VB/C++/C#.NET/VB.NET to fulfill project development.



Applications

- Counter measurement
- Frequency measurement
- Motion control

ICP DAS CO., LTD Website: http://www.icpdas.com Vol. 2020.9 1/2

■ System Specifications

7		
USB		
Specification	USB 2.0 Full-Speed (12Mbps)	
CPU Module		
Watchdog Timer	1 Hardware watchdog (1.6 second) 1 Software watchdog (Programmable)	
Isolation		
Intra-module Isolation	3000 VDC	
EMS Protection		
ESD (IEC 61000-4-2)	4 kV contact for each terminal 8 kV air for random point	
LED Indicators		
Status	3 x Power and Communication	
	8 x Counter Input	
Power		
Consumption	1.3 W (Max.)	
Mechanical		
Dimensions (mm)	33 x 107 x 102 (W x L x H)	
Environmental		
Operating Temperature	-25 ~ +75 °C	
Storage Temperature	-40 ~ +85 °C	
Humidity	10 ~ 95% RH, Non-condensing	

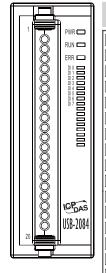
Wire Connections

Input Mode	Isolated	Non-isolated				
Dir/Pulse	Vin+ (Pulse) -	Vin+ (Pulse) - □⊖				
Up/Down	Vin+ (Up) - □	Vin+ (Up) - □ □ □ CxA+ Vin+ (Down) - □ □ □ CxB+ Vin- (Up) and Vin- (Down) □ □ GND				
Up	Vin+ (Up0) - □	Vin+ (Up0) - □ □ □ CxA+ Vin+ (Up1) - □ □ CxB+ Vin- (Up0) and - □ □ GND Vin- (Up1)				
A/B Phase (Quadrant)	Vin+ (A0) - □	Vin+ (A0) - □				
Frequency	Vin+ (Freq0) - □	Vin- (Freq0) - □				

■ I/O Specifications

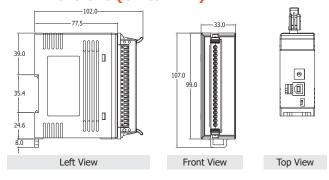
Counter/Frequency/Encoder Input		
	4 channels for Up/Down, Dir/Pulse and A/B	
Channels	Phase types	
	8 channels for Up and Frequency types	
Туре	Up, Frequency, Up/Down, Dir/Pulse, A/B Phase	
TTL, ON Voltage Level	+2 VDC ~ +5 VDC	
TTL, OFF Voltage Level	0 VDC ~ +0.8 VDC	
Frequency Accuracy	±0.4%	
Digital Filter	1 ~ 32767 uS (Software programmable)	
Individual Channel	Yes	
Configuration		
Intra-module Isolation	2500 VDC	
Isolated, Frequency	250 KHz Max.	
Non-isolated, Frequency	500 KHz Max.	
Isolated, Input Level	ON Voltage Level: +4.5 VDC ~ +30 VDC	
	OFF Voltage Level: +1 VDC Max.	
Contact Rating	0.25 A @ 250 VAC	
Contact Nating	0.24 A @ 220 VAC	

■ Pin Assignments



Ter	minal No.	Pin Assignment		
	01	C0A+		
	02	COA-		
	03	C0B+		
	04	COB-		
	05	C1A+		
\	06	C1A-		
Ç (07	C1B+		
5 -	08	C1B-		
	09	C2A+		
7 -	10	C2A-		
	11	C2B+		
\	12	C2B-		
	13	C3A+		
\[-	14	C3A-		
	15	C3B+		
	16	C3B-		
	17	GND		
	18	GND		
	19	N/A		
7 -	20	N/A		

■ Dimensions (Units: mm)



■ Ordering Information

USB I/O Module with 4-ch/8-ch Counter/Frequency/Encoder Input (RoHS) Includes CA-USB15 Cable (USB 2.0 A-Male to B-Male Cable, w/Ferrite Core, 1.5 M	USB I/O Module with 4-ch/8-ch Counter/Frequency/Encoder Input (RoHS)	
	Includes CA-USB15 Cable (USB 2.0 A-Male to B-Male Cable, w/Ferrite Core, 1.5 M)	

ICP DAS CO., LTD Website: http://www.icpdas.com Vol. 2020.9 2/2